

Load Frequency Control of Hybrid System using Fuzzy Controller and Implementing Neuro Fuzzy Controller

N. Rajesh Kumar Gowd¹, M. MD. Saveedi Baig², V. Naresh³

Department of EEE, Sri Krishnadevaraya University College of Engineering & Technology, Anantapuramu, India^{1,2,3}

Abstract: This paper introduces the configuration and investigation of Neuro-Fuzzy controller taking into account Adaptive Neuro-Fuzzy Inference System (ANFIS) structural engineering for Load recurrence control of a segregated wind-smaller scale hydro-diesel half and half power framework, to manage the recurrence deviation and force deviations. Because of the sudden burden changes and discontinuous wind power, expansive recurrence vacillation issue can happen. This recently created control technique joins the upside of neural systems and fluffy deduction framework and has straightforward structure that is anything but difficult to actualize. In this way, so as to keep framework execution close to its ideal, it is alluring to track the working conditions and utilization overhauled parameters to control the framework. Recreations of the proposed ANFIS based Neuro Fuzzy controller in a separated wind-smaller scale hydro-diesel cross breed force framework with diverse burden unsettling influences are performed. a fluffy rationale (FL) controller were outlined independently to control the same half breed force framework for the execution examination. The execution of the proposed controller is confirmed from reenactments and correlations. Recreation results demonstrate that the execution of the proposed ANFIS based Neuro-Fuzzy Controller damps out the recurrence deviation and achieves the unfaltering state esteem with less settling time. The proposed ANFIS based Neuro-Fuzzy controller gives best control execution over an extensive variety of working conditions.

Keywords: fuzzy logic controller FLCs, fuzzy inference system (FIS), Adaptive Neuro-Fuzzy Inference System (ANFIS), artificial neural network (ANN).

INTRODUCTION

because of its increasing necessity and enhanced and their availability depends on daily and seasonal environmental awareness such as reducing pollutant patterns [3]. As a result, conventional energy sources such emissions. The dynamic behavior of the system depends as diesel generators are used in conjunction with on disturbances and on changes in the operating point. The renewable energy for reliable operation. The hybrid wind quality of generated electricity in power system is power with diesel generation has been suggested by [2] dependent on the system output, which has to be of constant frequency and must maintain the scheduled power and voltage. Therefore, load frequency control, LFC, is very important in order to supply reliable electric power with good quality for power systems. The windmicro hydro –diesel system is one of the hybrid systems utilizing more than one energy source. For the increasing demand of electricity due to developments at a faster rate, it is becoming difficult to meet the increasing demand of electricity only with conventional sources. In most remote and isolated areas, electric power is often supplied to the local community by diesel generators. However, diesel generators cause significant impacts on the environment. [2]. Due to the environmental and economic impacts of a fluctuation of the grid [2]. An effective controller for diesel generator, interest in alternative cost-efficient and pollution free energy generation has grown enormously. Currently, wind is the fastest growing and most widely required. Therefore, a control system is required to detect utilized renewable energy technology in power systems. the load changes and its mechanical power production and Wind power is economically attractive when the wind speed of the proposed site is considerable for electrical generation and electric energy is not easily available from Frequency Controller, may satisfy these requirements. The the grid [1]. Wind power is intermittent due to worst case load frequency control (LFC) maintains the frequency weather conditions, so wind power generation is variable

Now a days, electricity generation is very important and unpredictable. Wind power is not fully controllable and [3] to handle the problem above. To meet the increasing load demand for an isolated community, expansion of these hybrid power systems is required. One possible option available is to add a micro hydro generating unit in parallel, where water streams are abundantly available. The resulting wind-micro hydrodiesel hybrid power system must provide good quality service to the consumer load, which depends mostly on the type and action of the generation controller. The unsteady nature of wind and frequent change in load demands may cause large and severe oscillation of power. The fluctuation of output power of such renewable sources may cause a serious problem of frequency and voltage stabilizing frequency oscillations and maintaining the system frequency within acceptable range is significantly stabilize the system frequency [4]. The supplementary controller of the diesel generating unit, called the Load deviation from its nominal value to within specified

IJARCCE

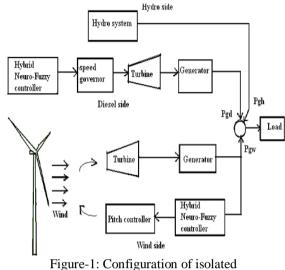
bounds and dynamic performance of the system [7], [8], [9] ΔPGD – deviation in diesel power generation . The function of the load frequency controller is to ΔPGW - deviation in wind power generation eliminate a mismatch created either by the small real ΔPGH - deviation in hydro power generation power load change or due to a change in input wind ΔPIW - deviation in input power power. The Load Frequency control (LFC) or Automatic Δ PIH - deviation in micro hydro power Generation Control (AGC) has been one of the most important subjects concerning power system engineers in the last decades. Research studies were conducted for Load Frequency control of Thermal and Hydro power system with conventional and intelligent controllers [6],[11]-[14]. Load Frequency controller was designed with conventional PI controller for wind- diesel hybrid system [5] and for wind-diesel- hydro hybrid power system [1 6].[17]. LFC using Fuzzy logic controller with optimization techniques for wind -diesel hybrid system was presented in [1 5]. LFC using ANFIS based controllers for thermal and Hydro thermal systems are presented in [20] and [21] respectively. In the proposed paper, adaptive Neuro-Fuzzy Inference System based Neuro-Fuzzy controller is designed for Load Frequency Control of wind micro hydro-diesel hybrid power system. The ANFIS based Neuro-Fuzzy controller for a governor in diesel side and for a blade pitch control in wind side are designed individually for performance improvement of the Wind-micro hydro-diesel hybrid system. Simulations are performed for load frequency control in an isolated wind micro hydro- diesel hybrid power system with different load disturbances by the proposed ANFIS based Neuro-Fuzzy controller and also with conventional PI and fuzzy logic controller for comparison. The proposed adative Neuro Fuzzy Inference System trains the parameters of the Fuzzy logic controller and improves the system performance. Simulation results show the superior performance of the proposed Neuro- fuzzy controller in comparison with the conventional PI controller and fuzzy logic controller in terms of the settling time.

SYSTEM MODEL DESCRIPTION

The schematic block diagram of the isolated wind-micro hydro-diesel hybrid power system is shown in Fig-1. In the hybrid system considered, synchronous generator is connected on diesel-generator (DG) and induction generators connected on wind turbine and hydro turbine[10]. Moreover, the Blade pitch controller is installed in the wind side while the governor is equipped with the diesel side. In the wind-turbine generating unit, the ANFIS based Neuro-Fuzzy controller is designed as a supplement controller for the pitch control, which constantly maintains the wind power generation. For the diesel generating unit, the ANFIS based Neuro-Fuzzy controller is designed to improve the performance of governor. The proposed Neuro-Fuzzy controller uses the system frequency deviation of the power system as a feedback input on diesel side, so that it can offset the hydro diesel hybrid power system with Neuro-Fuzzy mismatch between generation and load demand by adjusting the speed changer position.

Nomenclature:

 ΔFs - deviations in system frequency Δ FT - speed of the wind-turbine induction generator.



wind - micro hydro diesel hybrid system

TABLE 1 : SYSTEM PARAMETERS

Simulation Parameter Rd=5.0;Kd=0.3333;Td1=1.0;Td2=2.0;Td3=0.025;Td4=3.0;Tw=4.0; Kig=0.9969;Kp=72.0;Tp=14.4; Ktp=0.003333;Kpc=0.08;Kp1=1.25;Tp1=0.6; Kp2=1.0;Tp2=0.041;Kp3=1.4;Tp3=1.0; Kgh=0.2;Th=1;

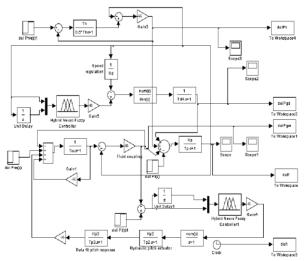


Figure-2: Simulink model of wind -micro hydro- diesel hybrid system with ANFIS based Neuro-Fuzzy controller

The transfer function block diagram of a wind- micro controller used in this study is shown in Fig-2. The input power to the wind power generating unit is not controllable in the sense of generation control, but a supplementary controller known as LFC can control the generation of the diesel unit and thereby of the system. The transfer function block diagram of this hybrid system



IJARCCE

includes the LFC and also the blade-pitch controller with error signal for fuzzy logic controller. The membership ANFIS based Neuro-Fuzzy controller. The dynamics of functions the wind power generating unit is described by a first (NL,NM,NS,Z,PS,PM,PL) for two input and one output order system. The continuous time dynamic behavior of the load frequency control system is modeled by a set of the designed fuzzy logic controller for comparison with state vector differential equations.

$$X^{r} = AX + BU + rp \qquad (1)$$

where X, U and p are the state, control and disturbance vectors, respectively. A, B and Γ are real constant matrices, of the appropriate dimensions, associated with the above vectors.

FUZZY LOGIC CONTROLLER

Recently, the fuzzy logic based control has extensively received attentions in various power systems applications [18]. FLCs are knowledge-based controllers usually derived from a knowledge acquisition process or automatically synthesized from self-organizing control architectures. A fuzzy system knowledge base consists of fuzzy IF-THEN rules and membership functions characterizing the fuzzy sets. The LFC problem considered here is composed of the sudden small load perturbations or a change in input wind power which continuously disturb the normal operation of a power system. Hence, the deviations of frequency must be controlled.

4.1 Fuzzification

Fuzzification is the process of transforming real-valued variable into a fuzzy set variable. Fuzzy variables depend on nature of the system where it is implemented.

4.2 Knowledge Base

The heart of the fuzzy system is a knowledge base consisting of fuzzy IF-THEN rules. The rule base consists of a set of fuzzy rules. The data base contains the membership function of fuzzy subsets. A fuzzy rule may contain fuzzy variables and fuzzy subsets characterized by membership function.

4.3 De-Fuzzification

The purpose of De-fuzzification is to convert the output fuzzy variable to a crisp value. So that it can be used for control purpose. It is employed because crisp control action is required in practical applications. Fig-4 shows the block diagram of Fuzzy logic controller designed for comparison.

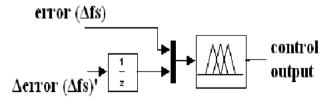
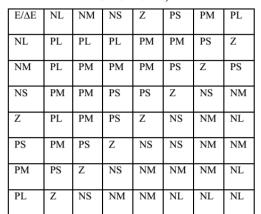


Figure-4: Block diagram of Fuzzy logic controller.

The heuristic rules of the knowledge base are used to determine the fuzzy controller action. The membership functions, knowledge base and method of defuzzification essentially determine the controller performance. The input variable (Δ Fs) in diesel side for governor is used as

with linguistic 7 variables variable and rule base are shown in Fig-5 and Table-2 for the proposed controller.

TABLE-2: RULE BASE (WITH 7 MEMBERSHIP										
FUNCTIONS)										



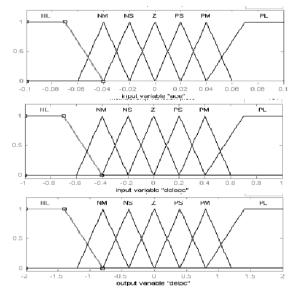


Figure-5 Membership functions of input and output variable

ADAPTIVE NEURO-FUZZY INFERENCE SYSTEM (ANFIS)

ANFIS is a multi-layer adaptive neural network-based fuzzy inference system[19]. ANFIS algorithm is composed of fuzzy logic and neural networks with 5 layers to implement different node functions to learn and tune parameters in a fuzzy inference system (FIS) structure using a hybrid learning mode. In the forward pass of learning, with fixed premise parameters, the least squared error estimate approach is employed to update the consequent parameters and to pass the errors to the backward pass. In the backward pass of learning, the consequent parameters are fixed and the gradient descent method is applied to update the premise parameters. Premise and consequent parameters will be identified for



membership function (MF) and FIS by repeating the Laver 4: defuzzification laver an adaptive node with a forward and backward passes. Adaptive Neuro-Fuzzy node .The output of each node in this layer is simply the Inference Systems are fuzzy Sugeno models put in the product of the normalized firing strength and a first order framework of adaptive systems to facilitate learning and polynomial. adaptation [19]. Such framework makes FLC more systematic and less relying on expert knowledge. To present the ANFIS architecture, let us consider two-fuzzy Layer5: summation neuron a fixed node which computes rules based on a first order Sugeno model:

Rule 1: if (x is A1) and (y is B1) then (f1 = p1x + q1y + r1)

Rule 2: if (x is A2) and (y is B2) then (f2 = p2x + q2y + r2)

where x and v are the inputs. Ai and Bi are the fuzzy sets. fi are the outputs within the fuzzy region specified by the fuzzy rule, pi, qi and ri are the design parameters that are determined during the training process. Out of the five layers, the first and the fourth layers consist of adaptive nodes while the second, third and fifth layers consist of fixed nodes. The adaptive nodes are associated with their respective parameters, get duly updated with each subsequent iteration while the fixed nodes are devoid of any parameters. The ANFIS architecture to implement these two rules is shown in Fig. 6.

Layer 1: fuzzification layer Every node I in the layer 1 is an adaptive node. The outputs of layer 1 are the fuzzy membership grade of the inputs, which are given

$$0i^1 = \mu Ai(x), For \ i = 1,2$$
 (3)

$$0i^1 = \mu Bi - 2(x)$$
, For $i = 13,4$ (4)

where x and y is the inputs to node i, where A is a linguistic label (small, large) and where $\mu Ai (x)$, $\mu Bi-2 (y)$ can adopt any fuzzy membership function.

Layer 2: rule layer a fixed node labeled M whose output is the product of all the incoming signals, The outputs of this layer can be represented as:

$$0i^2 = wi = \mu Ai(x)\mu Bi(y) \ i = 1,2$$
 (5)

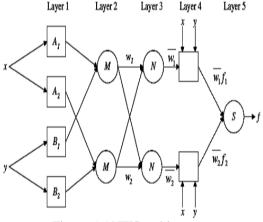


Figure-6 ANFIS architecture

Layer 3: normalization layer are also fixed node is a circle 1. node labeled N

$$0i^3 =_{wi} = \frac{wi}{w1 + w2}i = 1,2 \qquad (6)$$

$$0i^4 = wifi = wi(pix + piy + ri) i = 1,2$$
 (7)

the overall output as the summation of all incoming signals.

$$0i^5 = \Sigma_{wifi} = \Sigma i = 1wifi/(w1 + w2)$$
(8)

NEURO-FUZZY CONTROLLER

The development of the control strategy to control the frequency deviation of the wind-micro hydro-diesel hybrid power system using the concepts of ANFIS control scheme is presented here.. The neuro-fuzzy method combines the advantages of neural networks and fuzzy theory to design a model that uses a fuzzy theory to represent knowledge in an interpretable manner and the learning ability of a neural network to optimize its parameters . The proposed controller integrates fuzzy logic algorithm with a structure of artificial neural network (ANN) five-layer in order to reap the benefits of both methods .ANFIS is a specific approach in neuro-fuzzy development which was first introduced by Jang [1 9]. To start with, we design the controller using the ANFIS scheme. The model considered here is based on Takagi-Sugeno Fuzzy inference model. The block diagram of the proposed ANFIS based Neuro-Fuzzy controller for windmicro hydro-diesel hybrid power system consists of 4 parts, viz., fuzzification, knowledge base, neural network and the de-fuzzification blocks, shown in Fig-7.

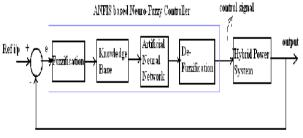


Figure-7 Block diagram of ANFIS based Neuro-Fuzzy Controller

ANFIS uses a hybrid learning algorithm to identify consequent parameters of Sugeno type fuzzy inference systems. It applies a combination of the least squares method and back propagation gradient descent method for training fuzzy inference system membership function parameters to emulate a given training data set. The fuzzy inference system under consideration has two inputs. In the proposed paper, inputs to the ANFIS considered are error(ΔFs) and change in error(ΔFs)" whereas the output is the corresponding signal to the governor. Steps to design the Neuro-Fuzzy Controller are as given below:

Draw the Simulink model with FLC (Takagi-Sugeno inference model) and simulate it with 7 membership functions for the two inputs(error(ΔFs) and change in $\operatorname{error}(\Delta Fs)^{"}$) and with the given rule base.



- Collect the training data while simulating with FLC to generation and change in hydro power generation for 0.04 2. design the Neuro-Fuzzy controller.
- The two inputs, i.e., $error(\Delta Fs)$ and change in 3. error(ΔFs)" and the output signal gives the training data
- 4. Use "anfisedit" to create the Neuro-Fuzzy FIS file.
- 5. Load the training data collected in Step.1 and load the Neuro-Fuzzy FIS file.
- Choose the hybrid learning algorithm. 6.
- 7. Train the collected data with generated FIS up to a particular no. of Epochs.

Fig-8 shows the ANFIS structure for the designed Neuro Fuzzy controller.

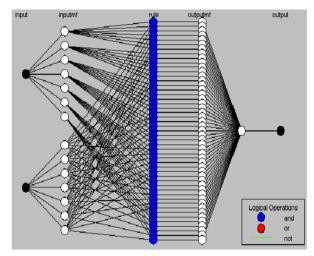


Figure-8. ANFIS model structure for LFC of wind-micro hydro-diesel hybrid power system

SIMULATION AND ANALYSIS

Simulations were performed using the proposed ANFIS based Neuro-Fuzzy controller, Fuzzy Logic controller (FLC Mamdani model) to the wind-micro hydro-diesel hybrid power system. All the performance criteria's such as settling time, overshoot and zero steady state are considered to get minimized for all the cases such as change in frequency, change in wind power, change in diesel power and change in hydro power during various load disturbances to get the optimum performance of the wind- micro hydro-diesel hybrid power system.

The same system parameters given in Tables 1 were used for the above three controllers for comparison. Simulation is carried out for 1 % ,2%, 3%,4% and 5% step increase in the power load ($\Delta PL=0.01$ p.u. ,0.02 p.u.,0.03 p.u.,0.04 p.u. and 0.05 p.u.) at t = 0s. The overshoot and setting time of proposed ANFIS based Neuro-Fuzzy controller are lower than those of Fuzzy logic controller.

The change in frequency of the system, change in wind power generation, change in diesel power generation and change in hydro power generation for 0.02 p.u. step load change is shown in Fig-9(a),9(b),9(c) and 9(d) respectively. And the change in frequency of the system, change in wind power generation, change in diesel power

p.u. step load change is shown in Fig-10(a),10(b),10(c) and 10(d).

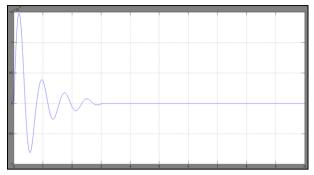


Fig-9(a): Frequency deviation of the hybrid system for the step load change of 2%(0.02p.u.)

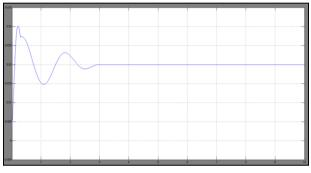


Fig-9(b) Change in wind power generation for the step load change of 2%(0.02p.u.)

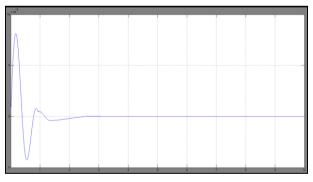


Fig-9(c) Change in diesel power generation for the step load change of 2%(0.02p.u.)

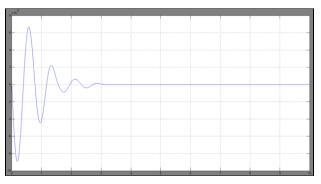


Fig-9(d) Change in hydro power generation for the step load change of 2%(0.02p.u.)



IJARCCE

Settling time is shown in the below table

Load change(p.u)	Change in frequency(Ts) Sec			Change in wind power(Ts) Sec			Change in diesel power(Ts) Sec			Change in hydro power(Ts)Sec		
	PI	FLC	NFC	PI	FLC	NFC	PI	FLC	NFC	PI	FLC	NFC
0.02	3.15	3	2.7	5	2.6	2.5	4.4	3	2.6	3.1	3.0	2.6

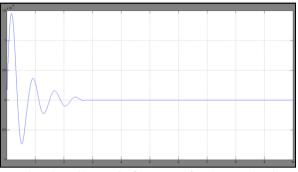


Fig-10(a) Change in frequency for the step load change of 4%(0.04p.u.)

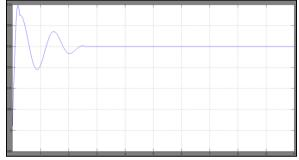


Fig-10(b) Change in wind power generation for the step load change of 4% (0.04p.u.)

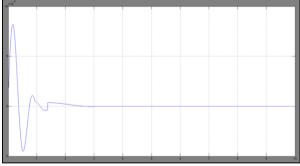


Fig-10(c) Change in diesel power generation for the step load change of 4%(0.04p.u.)

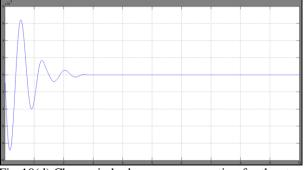


Fig-10(d) Change in hydro power generation for the step load change of 4%(0.04p.u.)

Matlab 7.3-Simulink software is used for simulation. The overshoot and setting time of proposed ANFIS based Neuro Fuzzy controller are lower than those of the Fuzzy logic controller (Mamdani model). From the simulation results , settling time for change in frequency, wind, diesel , hydro power generation for the proposed ANFIS based Neuro-Fuzzy controller, conventional PI controller and Fuzzy logic (Mamdani model) controller for a step load change of 1% , 2% ,3% ,4% and 5% are tabulated in Table -3 . On analysing the performance from the Table-3, it is observed that the proposed ANFIS based Neuro-Fuzzy controller damps out the deviations with less settling time for various load disturbances(from 0.01 p.u. to 0.05 p.u.)

The proposed ANFIS based Neuro-Fuzzy controller is reliable and maintains its response better than the fixed parameter fuzzy logic controller, regardless of changes in load power variations. It can be observed that the change in frequency, change in wind power generation and change in hydro power generation are maintained in the zero steady state value for various load disturbances with increase in diesel power generation . Thus deviations are damped out by LFC using proposed ANFIS based Neuro-Fuzzy controller and other two controllers by controlling the generation of the Diesel power generating unit and, thereby, of the Wind -micro hydro - diesel hybrid power system. Simulation results explicitly show that the performance of the proposed ANFIS based Neuro-Fuzzy controller is superior to the fuzzy logic controller in terms of overshoot, settling time against various load changes.

CONCLUSION

The Neuro-Fuzzy controller is intended for Load recurrence control of a disconnected wind-miniaturized scale hydro-diesel half breed force framework, to manage the recurrence deviation and force deviations, in view of Adaptive Neuro-Fuzzy Inference System (ANFIS) structural planning. Execution examination of the proposed paper shows that the framework reaction of the Load Frequency Control with the utilization of ANFIS based Neuro Fuzzy controller has a very shorter settling time. The outcomes got by utilizing ANFIS based Neuro Fuzzy controller proposed in this paper beat than those of traditional PI controller and the fluffy rationale controller by its cross breed learning calculation. The primary point of interest of outlining the ANFIS based Neuro-Fuzzy controller is to control the recurrence deviation and force deviation of the wind-miniaturized scale hydro-diesel crossover force framework and to expand the dynamic Performance. It has been demonstrated that the proposed controller is compelling and gives critical change in framework execution by brushing the advantages of Fuzzy rationale and Neural systems. The proposed controller



keeps up the framework dependable for sudden burden changes and demonstrates its prevalence.

REFERENCES

- [1] Ackermann, T., "Wind power in power systems", John Wiley & Sons Ltd, 2005
- [2] Ray Hunter, George Elliot, "Wind-Diesel Systems; A guide to the technology and its implementation", Cambridge university Press, 1994.
- [3] Lipman, N.H., "Wind-diesel and autonomous energy systems", Elservier Science Publishers Ltd, 1989
- [4] O.I. Elgerd and C. Fosha, "Optimum megawatt frequency control of multi-area electric energy systems", IEEE Trans Power Appl Syst 89 (4) (1970), pp. 556–563.
- [5] T.S Bhatti, A.A.F. Al–Ademi and N.K. Bansal, "Load Frequency Control of Isolated Wind Diesel Hybrid Power System," Energy Conver.Mgnt Vol. 38. No. 9. pp. 829-837,1997
- [6] Soundarrajan. A et al, "Intelligent controllers for Automatic Generation Control", Proceedings of The International conference on Robotics, Vision, Information and signal processing, Malaysia, 2003, 307-311.
- [7] P. Kundur, "Power System Stability & Control". Tata McGraw Hill, New Delhi, Fifth reprint 2008,pp 581 -626
- [8] Saadat, Hadi; —"Power System Analysis" McGraw Hill,1999
- [9] C.E. Fosha and O.I. Elgerd, "The megawatt frequency control problem: a new approach via optimal control theory", IEEE Trans Power Appl Syst 89 (4) (1970), pp. 563–577.
- [10] R.C. Bansal, T.S. Bhatti, D. P. Kothari, "A bibliographical survey on induction generators for application of non-conventional energy systems", IEEE Transactions on Energy Conversion. 18, (2003) 433-439.
- [11] B. Anand and A. Ebenezer Jeyakumar "Load Frequency Control with Fuzzy Logic Controller Considering Non Linearities and Boiler Dynamics" ICGST-ACSE Journal, ISSN 1687-4811, Volume 8, Issue III, January 2009
- [12] Ertug rul Cam, "Application of fuzzy logic for load frequency control of hydro electrical power plants", Energy Conversion and Management 48 (2007) 1281 – 1288
- [13] Ertugrul Cam ,Ilhan Kocaarslan, "Load frequency control in two area power systems using fuzzy logic controller", Energy Conversion and Management 46 (2005) 233–243
- [14] A. Soundarrajan, S. Sumathi, "Effect of Non-linearities in Fuzzy Based Load Frequency Control", International Journal of Electronic Engineering Research Volume 1 Number 1 (2009) pp. 37–51.
- [15] C. Chokpanyasuwan, S. Pothiya, S. Anantasate, W. Pattaraprakorn, and P.Bhasaputra, "Robust Fuzzy logic PID Controller for Wind-Diesel Power System using Particle Swarm Optimization", GMSARN International Conference on Sustainable Development, Nov. 2008.

BIOGRAPHIES



Mr.N.Rajesh Kumar Gowd has pursued B.Tech from St.john college of engineering and technology,Kurnool and M.tech from Bharath institute of technology, Hyderabad. Now he is working as Assistant Professor in Electrical &

Electronics Engineering in Sri Krishnadevaraya university College of Engineering & Technology, Anantapuramu.



Mr.M.MD.Sayeedi Baig is pursuing her B.Tech in Electrical & Electronics Engineering from Sri Krishnadevaraya university College of Engineering & Technology,Anantapuramu.



Mr.V.Naresh is pursuing his B.Tech in Electrical & Electronics Engineering from Sri Krishnadevaraya university College of Engineering & Technology,Anantapuramu.